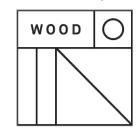
Youth Hub

Landscape plans

The Youth Hub Trust Te Hurihanga ō Rangatahi

109 Salisbury Street, Christchurch



J0086.17 - YouthHub Stage/Job #

Issue Consent Issue

7 Revision No.

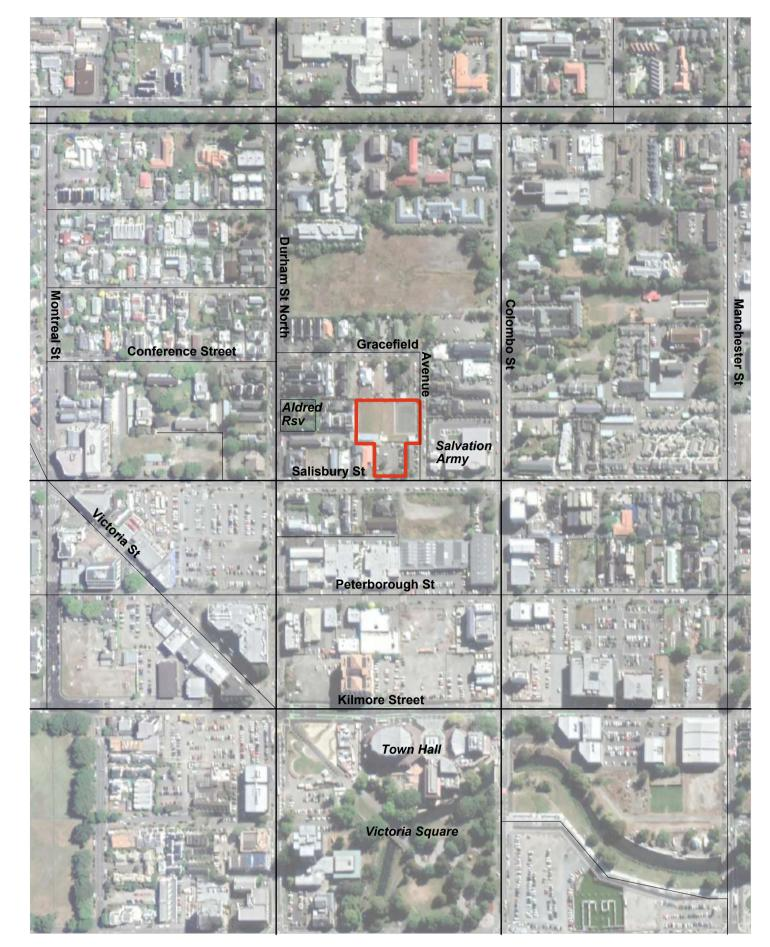
Contents

Page 1 -Page 2 -Cover and Site location

L102 Concept plan - Ground level L103 Concept plan - Terraces level Page 3 -Page 4 -Page 5 -Landscape concept plan details L201 South Elevation

Page 6 -Page 7 -L202 East Elevation L203 North Elevation L204 West Elevation

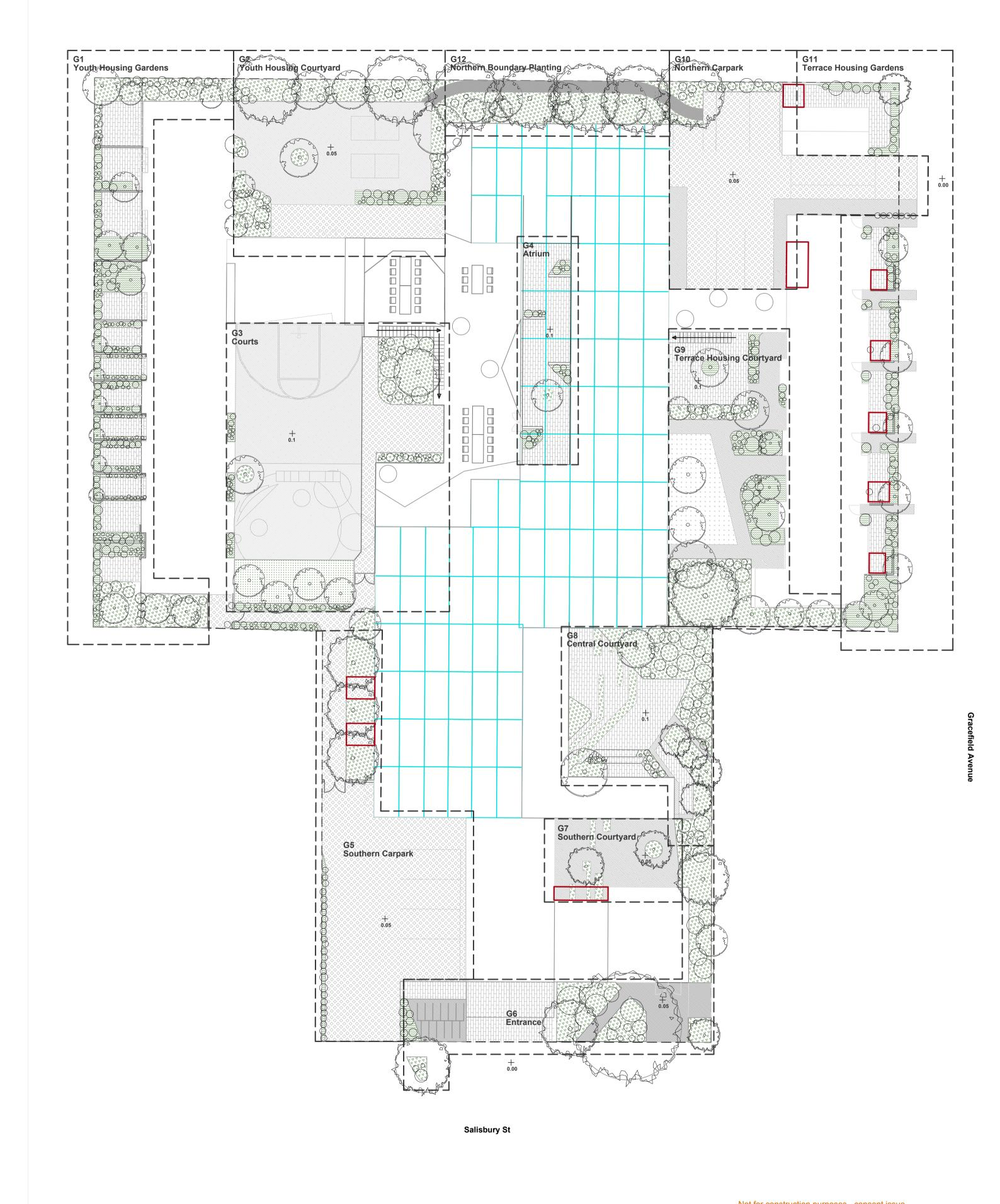
Page 8 -Page 9 -Page 10 -Page 11 -L04 Ground level Landscape Uses L05 Upper level Landscape Uses L06 Combined Landscape Uses

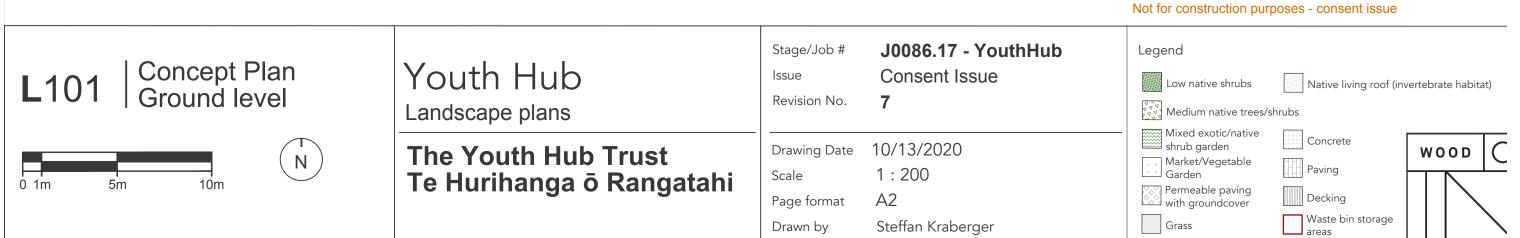


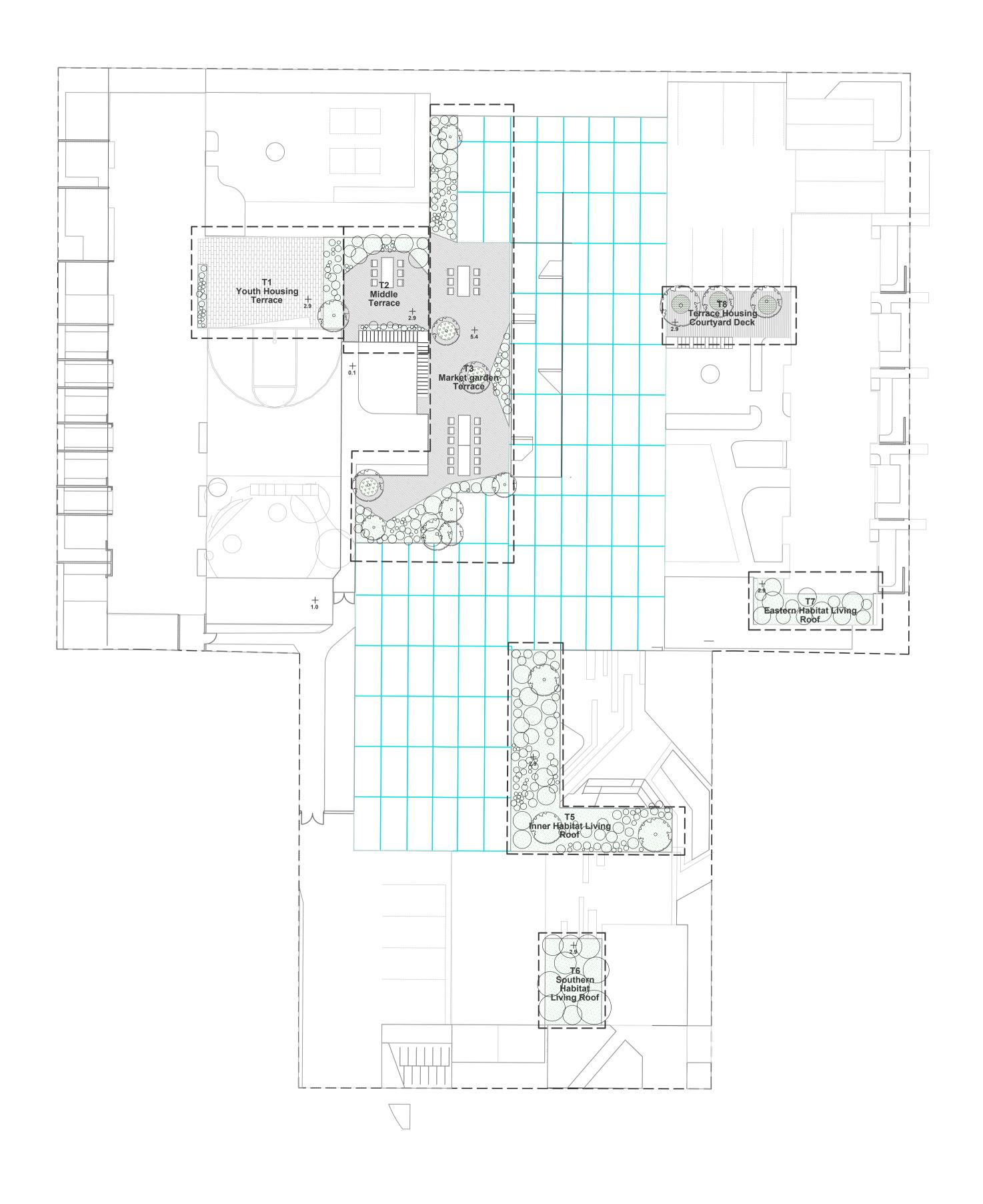
L101 Site location plan

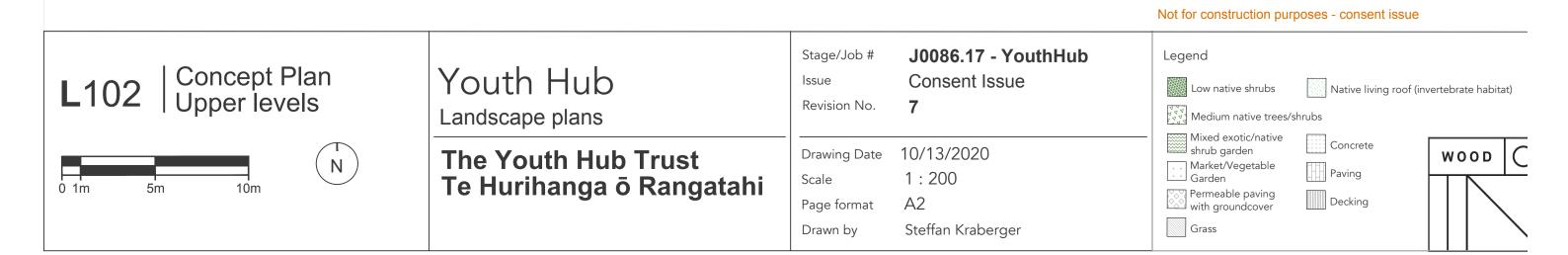
1:4000 @ a2











Landscape concept plan details

G1 Youth Housing Private Gardens

- 1.6m brick nib walls lead out to boundary at the intersection of each adjoining flat, dividing the private gardens.
- Planting within this framework is anchored by a series of small deciduous trees, including edible Fig, Kouosa dogwood, Louis Van Houtte Elm, and Crab apple.
- Underplanted with low care native evergreen shrubs, particularly on north side of courtyard (in shade). Sunny south side of courtyard planted with hardy berry shrubs such as NZ cranberry and blueberries.

G2 Youth Housing Courtyard

- Acoustic fence along boundary, with dense native shrub plantings behind, using predominantly large (2-4m) small leaved shrubs
- The two trees directly north of the courtyard are deciduous ash to retain light through winter, with deciduous fruit trees in the center gardens of the courtyard. A large evergreen black beech Fuscospora solandri structures the northeast corner and ties into the large trees along the northern boundary of the main building as shown on the plan as G12.

G3 Courts

- Large non-covered multi-sport space, surfaced using a variety of colored concretes with some wet-pour areas.
- Surrounding pathways and plantings tie the broad open area into the building context, with soft surfacing and a number of leafy green gardens, focusing on a close combination of Coprosma repens, Coprosma lucida, Griselinia littoralis, and macropiper excelsum in shadier areas. At the south of the courts is a grassed area with four Marbleleaf grown to have lifted and interconnected canopies.

G4 Atrium

- Intimate paved alleyway with low nib wall dividers to create seating and rest areas alongside the general thoroughfare\
- Use of effective indoor exotics and natives, including Fuschia procumbens and Meryta sinclairii.
- Elevated walkways above to allow alternative thoroughfare and breakout for upper tenancies.

G5 Southern Carpark

- Permeable paving using 'grass pavers' with creeping groundcovers throughout such as creeping thyme; or alterative permeable paving solution such as Firth Surepave permeable.
- The carpark will be framed with a narrow fenceline planting of climbing NZ Jasmine (Parsonsia heterophylla), with Fuschia procumbens at the base. Other plantings along the south edge with the small triangular inset planter, and the existing street side planter with use a combination of of low native shrubs including Olearia nummularifolia, Teucridium parvifolium, Pseudowintera colorata.

G6 Entrances

- Retention of large maple and street tree.
- Composed native shrub plantings separate carpark, main entrance and cafe entrance. Use of plants such as Olearia nummularifolia, Teucridium parvifolium etc.

G7 Southern courtyard

An intimate courtyard to service the cafe, with edible plantings and referencing the materials of the central courtyard.

G8 Inner Courtyard

- The inner courtyard is focused on creating a sense of sanctuary.
- A series of umbrella-form trees (lifted canopies) creating a feeling of soft enclosure, further framed with planter beds of swathed native shrubs ramping up the walls of the courtyard.
- Native groundcover bands set into the pavement further the grounding of the pavement .
- A sunken courtyard to the east is framed under 2-3 umbrella canopy trees, creating a subtle gateway into the sanctuary area.

G9 Terrace Housing Courtyard

- A series personal small gardens line the east wall against the housing with hardy berry shrubs such as fejoa, NZ cranberry, blueberries, and Fuschia exortica.
- A feature Metrosideros umbellātā (southern rata) sits against the west boundary (central) building, while the large scale of a
 Fuscospora solandri (black beech) in the south-west corner masks the scale of the central building, as well as enclosing the
 southern edge courtyard.
- A vegetable garden services the terrace housing, centered with two large prunus (a pear and an apple tree).

G10 Northern carpark

Permeable paving using 'grass pavers' with creeping groundcovers throughout such as creeping thyme; or alterative permeable paving solution such as Firth Surepave permeable. Surface treatment change to exposed aggregate pathway through entrance archway from Gracefield Avenue.

- Carpark framed with a significant body of lush hardy evergreen natives such as Olearia spp., Psuedopanax laetum, or Dodonaea viscosa, and a feature black beach in the Northwest corner.
- Exposed aggregate pathway continues across to entrance, and ties into bike sheds on the east and west sides of the carpark.
- Brickwall extends along northern boundary before changing into paling at the main building.

G11 Terrace Housing gardens

- Feature brick walls lead out to boundary at the intersection of each adjoining flat, defining the terrace character.
 Planting within this framework is anchored by a series of feature trees (e.g. Olearia paniculata (Akiraho) & Sophora
 - Planting within this framework is anchored by a series of feature trees (e.g. Olearia paniculata (Akiraho) & Sophora microphylla (Kowhai)). Classical exotic shrubs such as viburnum and azalea's ramp down between these frames to accentuate the terrace house intervals.
- Enclosed courtyard with edge planting and brick wall at North/East Corner, servicing caretaker house.

G12 Northern boundary of main block

Five large trees screen the main block on the northern boundary embodying the older plain ecosystem of the site. All evergreen natives, these will consist of Prumnopitys ferruginea (Miro), Carpodetus serratus (Putaputaweta), and Elaeocarpus hookerianus (Pokaka).

T1 Youth Housing Terrace

An intimate terrace servicing the private courtyard and residence. Raised living roof garden bed edges on the eastern side provide privacy, while tables and washing line on the west provide function. A movie projector is setup against the south wall.

T2 and T3 Market Garden Terraces

A close combination of habitat living roofs with roof top seating and socializing areas set amongst the glass houses

T4 Native habitat living roof

- Livingroof build-up system with planting and structures to create and protect a gecko and invertebrates habitat.

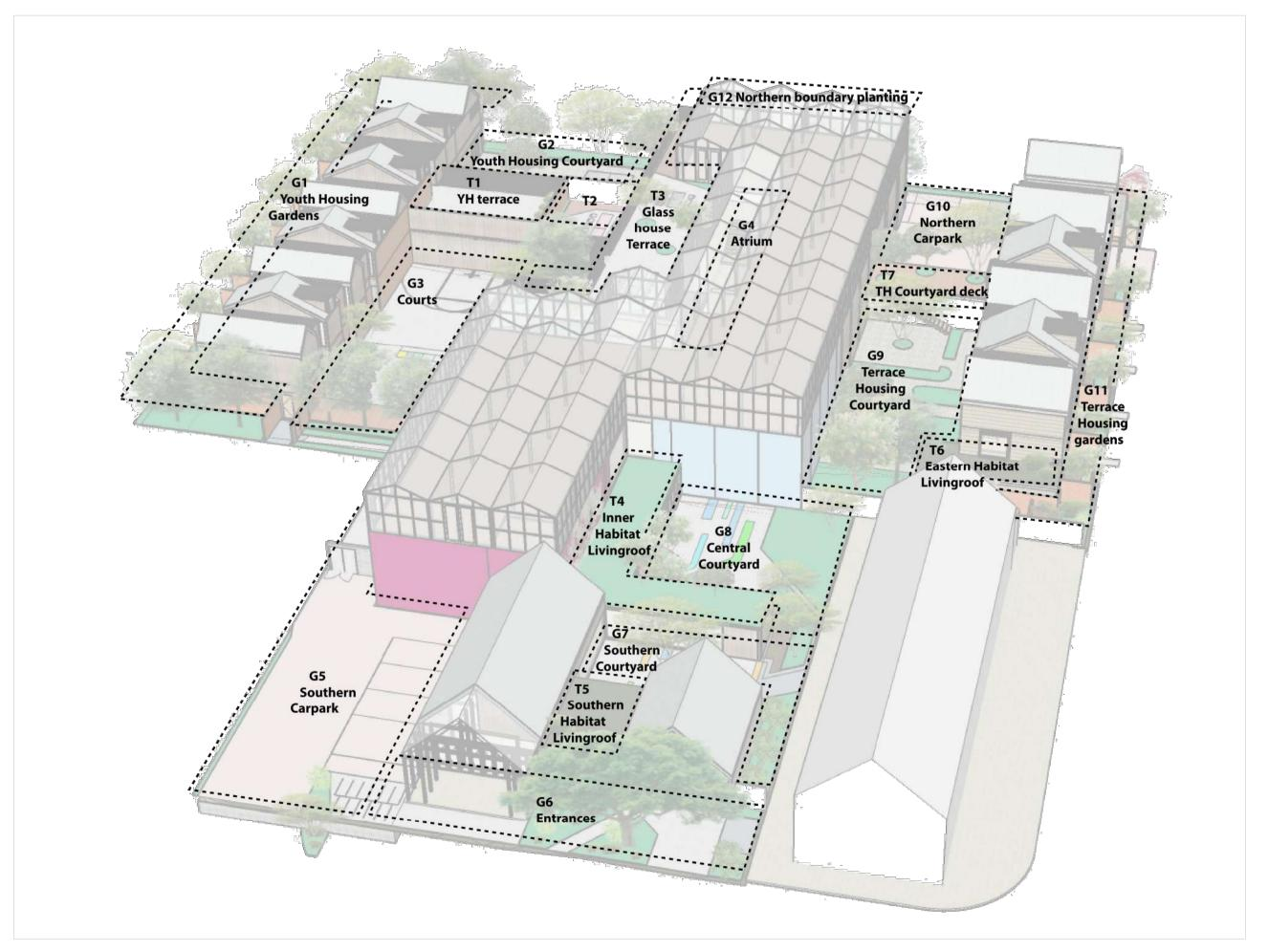
T5 and T6 Native habitat living roof (Large plantings)

Testing the capacity of the livingroof build-up system to encourage large native plantings as a feature for the entrances, while creating habitat.

T7 Terrace Housing terrace

- Small social dwelling space, extending on Terrace Housing Courtyard while creating a separate sense of space. Focuses on a sense sanctuary 'up among the tree tops'.

- Note all native trees (approximately 35+) as shown on concept plans must not be less than 1.5 metres high at the time of planting



Planting schedule - Page 1

G1 - Youth Housing Gardens						
Species	Common name	Quantity	Planted Pot size	3 year height/width	6 year height/width	Mature height/width
Cornus kousa	Korean dogwood		6 10L (1m)	2/1m	4/1.5m	9/4m
Ulmus procer 'Louis van Houtte'	Golden elm		6 25L (1.5m)	2/1m	4/1.5m	9/6m
Malus 'Jack Humm'	Fruiting crabapple		6 10L (1m)	2/1m	3/3m	4/3m
Anemone sylvestris	Snowdrop anemone		20 PB1 (0.1m)	1/0.5m	1/0.5m	1/0.5m
Pittosporum 'Berger'	Pitto ball		40 PB3 (0.5m)	1/1m	1/1m	1/1m
Libertia ixiodes	Libertia		50 PB1 (0.25m)	0.5/0.1m	0.5/0.1m	0.5/0.1m
Coprosma repens	Taupata		25 PB3 (0.5m)	1m/1.5m	1m/1.5m	1m/1.5m
Olearia cheesemanii	Daisy bush		20 PB3 (0.5m)	1m/1m	2/2m	2/2m
Olearia nummulariifolia	Hard-leaved tree daisy		20 PB3 (0.5m)	1m/1m	2/3m	2/3m
Viburnum opulus	Snow ball bush		15 PB3 (0.5m)	1m/1m	2/2m	2/2m
Total			208			

Species	Common name	Quantity	Planted Pot size	3 year height/width	6 year height/width	Mature height/width
Fraxinus velutina	Arizona ash		2 10L (2m)	2/1m	4/2m	9/6m
Olearia avicenniaefolia	Mountain ake-ake		3 PB3 (0.5m)	2m/1m	3/3m	4/3m
Olearia nummulariifolia	Hard-leaved tree daisy		10 PB3 (0.5m)	1m/1m	2/3m	2/3m
Coprosma viriscens			15 PB3 (0.5m)	1m/0.5m	2/1m	3/1m
Raukaua anomalus			12 PB3 (0.5m)	1m/1m	1/1m	1m/1m
Olearia cheesemanii	Daisy bush		15 PB3 (0.5m)	1m/1m	2/2m	2/2m
Fuschia procumbens	creeping fuschia		15 PB1 (0.25m)	0.1m/1m	0.1/2m	0.1m/2m
Apple 'belle de boskoop'	Apple belle de boskoop		1 PB3 (0.5m)	2m/1m	3/1.5m	5/4m
Total			73			

G3 - Courts

Species	Common name	Quantity	Planted Pot size	3 year height/width	6 year height/width	Mature height/width
Coprosma repens	Taupata		15 PB3 (0.5m)	1m/1.5m	1/1.5m	1m/1.5m
Grisselinia littoralis 'ardmore emerald'	Kapuka		15 PB3 (0.5m)	2m/1m	3/1.5m	4/2m
Olearia nummulariifolia	Hard-leaved tree daisy		10 PB3 (0.5m)	1m/1m	2/3m	2/3m
Macropiper excelsum	Kawakawa		15 PB3 (0.5m)	1m/0.5m	2/1m	4/4m
Coprosma lucida	Shining Karamu		15 PB3 (0.5m)	2m/1m	2/2m	5m/2m
Carpodetus serratus	Putaputaweta		4 25L (2m)	2/1m	6/3m	10/4m
Total			74			

G4 - Atrium

Species Meryta sinclairii	Common name Puka	Quantity	Planted Pot size 10 PB3 (0.5m)	3 year height/width 2m/1m	6 year height/width 3m/2m	Mature height/width 5m/5m
Fuschia procumbens	creeping fuschia		35 PB1 (0.25m)	0.1m/1m	0.1/2m	0.1m/2m
Total	•		45		The second secon	

G5 - Southern Carpark

Species	Common name	Quantity	Planted Pot size	3 year height/width	6 year height/width	Mature height/width
Meryta sinclairii	Puka		10 PB3 (0.5m)	2m/1m	3m/2m	5m/5m
Fuschia procumbens	creeping fuschia		35 PB1 (0.25m)	0.1m/1m	0.1/2m	0.1m/2m
Total			45			

G6 - Entrances

Species	Common name	Quantity	Planted Pot size	3 year height/width	6 year height/width	Mature height/width
Olearia nummulariifolia	Hard-leaved tree daisy		25 PB3 (0.5m)	1m/1m	2/3m	2/3m
Teucridium parvifolium			25 PB3 (0.5m)	1m/1m	1/1m	1m/1m
Libertia peregrinans	NZ Iris		15 2L (0.5m)	1m/1m	1/1m	1m/1m
Libertia ixiodes	Libertia		20 PB1 (0.25m)	0.5/0.1m	0.5/0.1m	0.5/0.1m
Scleranthus Biflorus	NZ Cushion plant		15 2L (0.5m)			
Fuschia procumbens	creeping fuschia		10 PB1 (0.25m)	0.1m/1m	0.1/2m	0.1m/2m
Acaena anserinifolia	NZ bidibidi		10 2L (0.5m)	0.2/0.2m	0.2/0.2m	0.2/0.2m
Muehlenbeckia axillaris	Creeping muehlenbeckia		10 PB1 (0.25m)	0.2/0.2m	0.2/0.2m	0.2/0.2m
Anamanthele lessoniana	Gossamer Grass		6 RX90	2m/1m	2m/1m	2m/1m
Chionochloa rubra	Red Tussock		12 2L (0.5m)	1.5m/0.5m	1.5m/0.5m	1.5m/0.5m
Chionochloa flavicans	Miniature toitoi		5 2L (0.5m)	1.5m/0.5m	1.5m/0.5m	1.5m/0.5m
Carex testacea	Carex testacea		12 RX90	1m/0.5m	1m/0.5m	1m/0.5m
Carex Coman 'Bronze'	Carex Coman 'Bronze'		5 RX90	0.3m/0.3m	0.3m/0.3m	0.3m/0.3m
Carex Coman 'Frosted tips'	Carex Coman 'Frosted tips'		5 RX90	0.3m/0.3m	0.3m/0.3m	0.3m/0.3m
Brachyglottis monroi	Monro's daisy		2 PB3 (0.5m)	1m/1m	2/3m	2/3m
Pseudowintera colorata	Horipito		2 PB3 (0.5m)	1m/1m	2/1m	3/2m
			179			

G7 - Southern Courtyard

Species	Common name	Quantity	Planted Pot size	3 year height/width	6 year height/width	Mature height/width
Cornus kousa	Korean dogwood		1 10L (1m)	2/1m	4/1.5m	9/4m
Ulmus procer 'Louis van Houtte'	Golden elm		1 25L (1.5m)	2/1m	4/1.5m	9/6m
			2			

G8 - Inner Courtyard

Species	Common name	Quantity	Planted Pot size	3 year height/width	6 year height/width	Mature height/width
Olearia nummulariifolia	Hard-leaved tree daisy		10 PB3 (0.5m)	1m/1m	2/3m	2/3m
Teucridium parvifolium			25 PB3 (0.5m)	1m/1m	1/1m	1m/1m
Muehlenbeckia axillaris	Creeping muehlenbeckia		10 PB1 (0.25m)	0.2/0.2m	0.2/0.2m	0.2/0.2m
Brachyglottis monroi	Monro's daisy		2 PB3 (0.5m)	1m/1m	2/3m	2/3m
Pseudowintera colorata	Horipito		2 PB3 (0.5m)	1m/1m	2/1m	3/2m
Heliohebe hulkeana			15 PB3 (0.5m)	1m/1m	2/1m	3/2m
Olearia avicenniaefolia	Mountain ake-ake		5 PB3 (0.5m)	2m/1m	3/3m	4/3m
Leptinella dioca	creeping fuschia		30 PB1 (0.25m)	0.1m/1m	0.1/2m	0.1m/2m
Sophora microphylla	Kowhai		2 25L (2m)	2/1m	3/1.5m	7/4m
			101	*	***	H

Planting schedule - Page 2

Fejoa NZ Cranberry Black beech Southern rata		10 PB8 (1m) 25 PB3 (0.5m) 1 25L (2m)	1m/1m 1m/1m 2/1m	3/3m 1/1m 4/2m	3/3m 1m/1m 9/6m
Black beech		1 25L (2m)	•	•	
		The state of the s	2/1m	4/2m	9/6m
Southern rata		4 251 /2 \			[27] (B.) (B.) (B.) (B.) (B.)
		1 25L (2m)	1.5/1m	2/1m	15/6m
		5 PB3 (0.5m)	1m/1m	1/1m	1m/1m
Monro's daisy		10 PB3 (0.5m)	1m/1m	2/3m	2/3m
Horipito		15 PB3 (0.5m)	1m/1m	2/1m	3/2m
		10 PB3 (0.5m)	1m/1m	2/1m	3/2m
Apple belle de boskoop		1 PB8 (1m)	2m/1m	3/1.5m	5/4m
Scented daisy		5 PB8 (1m)	1m/1m	2/3m	2/3m
		1 PB8 (1m)	2m/1m	3/1.5m	6/3m
	Horipito Apple belle de boskoop	Horipito Apple belle de boskoop	Monro's daisy 10 PB3 (0.5m) Horipito 15 PB3 (0.5m) 10 PB3 (0.5m) Apple belle de boskoop 1 PB8 (1m) Scented daisy 5 PB8 (1m)	Monro's daisy 10 PB3 (0.5m) 1m/1m Horipito 15 PB3 (0.5m) 1m/1m Apple belle de boskoop 1 PB8 (1m) 2m/1m Scented daisy 5 PB8 (1m) 1m/1m 1 PB8 (1m) 2m/1m	Monro's daisy 10 PB3 (0.5m) 1m/1m 2/3m Horipito 15 PB3 (0.5m) 1m/1m 2/1m Apple belle de boskoop 1 PB8 (1m) 2m/1m 3/1.5m Scented daisy 5 PB8 (1m) 1m/1m 2/3m 1 PB8 (1m) 2m/1m 3/1.5m

G10 - Northern Carpark

Species	Common name	Quantity	Planted Pot size	3 year height/width	6 year height/width	Mature height/width
Olearia avicenniaefolia	Mountain ake-ake		3 PB3 (0.5m)	2m/1m	3/3m	4/3m
Dedonia viscosa	Akeake		3 PB3 (0.5m)	2m/1m	3/3m	4/3m
Pseudopanax laetus	Five finger		5 PB3 (0.5m)	2m/1m	4/3m	5/3m
Lophomyrtus obcordata	Rohuhu (NZ Myrtle)		3 PB3 (0.5m)	1m/1m	2/1m	3/2m
Olearia odorata	Scented daisy		3 PB8 (1m)	1m/1m	2/3m	2/3m
Fuscospora solandri	Black beech		1 25L (2m)	2/1m	4/2m	9/6m
			18			

G11 - Terrace Housing gardens

Species	Common name	Quantity	Planted Pot size	3 year height/width	6 year height/width	Mature height/width
Sophora microphylla	Kowhai		5 25L (2m)	2/1m	3/1.5m	7/4m
Olearia paniculata	Akiraho - Golden Ake Al	ke .	5 PB3 (0.5m)	2m/1m	4/3m	5/3m
Anemone sylvestris	Snowdrop anemone		30 PB1 (0.1m)	1/0.5m	1/0.5m	1/0.5m
Viburnum opulus	Snow ball bush		10 PB3 (0.5m)	1m/1m	2/2m	2/2m
Pittosporum 'Berger'	Pitto ball		30 PB3 (0.5m)	1m/1m	1m/1m	1m/1m
Nandina domestica	Heavenly bamboo		30 PB3 (0.5m)	1m/1m	1m/1m	1m/1m
Lavandula dentata	French Lavender		30 PB1 (0.1m)	1/0.5m	1/0.5m	1/0.5m
Heuchera	Coral Bells		20 PB1 (0.1m)	0.5/0.5m	0.5/0.5m	0.5/0.5m
			160			

G12 - Northern boundary of main block

Species	Common name	Quantity	Planted Pot size	3 year height/width	6 year height/width	Mature height/width
Fuscospora solandri	Black beech		1 25L (2m)	2/1m	4/2m	9/6m
Carpodetus serratus	Putaputaweta		1 25L (2m)	2/1m	6/3m	10/4m
Prumnopitys ferruginea	Miro		1 25L (2m)	2/1m	2/2m	18/7m
Elaeocarpus hookerianus			1 25L (2m)	2/1m	6/3m	12/8m
Olearia nummulariifolia	Hard-leaved tree daisy		10 PB3 (0.5m)	1m/1m	2/3m	2/3m
Teucridium parvifolium			10 PB3 (0.5m)	1m/1m	1/1m	1m/1m
			24			

T1 - Youth Hub terrace

Species	Common name	Quantity	Planted Pot size	3 year height/width	6 year height/width	Mature height/width
Heliohebe hulkeana			10 PB3 (0.5m)	1m/1m	2/1m	3/2m
Pseudopanax laetus	Five finger		5 PB3 (0.5m)	2m/1m	4/3m	5/3m
Muehlenbeckia axillaris	Creeping muehlenbeckia		20 PB1 (0.25m)	0.2/0.2m	0.2/0.2m	0.2/0.2m
Teucridium parvifolium			10 PB3 (0.5m)	1m/1m	1/1m	1m/1m
			45			

T4, T5, T6 - Living roofs


Species	Common name Quantity	Planted Pot size	3 year height/width	6 year height/width	Mature height/width
Celmisia mackaui	Banks Peninsula Daisy	30 PB1 (0.25m)	0.3/0.4m	0.3/0.4m	0.3/0.4m
Astelia fragrans	Kakaha	10 PB1 (0.25m)	1/1.5m	1/1.5m	1/1.5m
Libertia ixioides	NZ Iris	50 PB1 (0.25m)	0.4m/0.2m	0.4m/0.2m	0.4m/0.2m
Poa colensoi	Blue tussock	60 PB1 (0.25m)	0.3/0.3m	0.3/0.3m	0.3/0.3m
Carex comans	Maurea	20 PB1 (0.25m)	0.3/0.3m	0.3/0.3m	0.3/0.3m
Poa cita	Poa	80 PB1 (0.25m)	0.4m/1m	0.4m/1m	0.4m/1m
Anemanthele lessoniana	Gossamer Grass	80 PB1 (0.25m)	0.8m/1m	0.8m/1m	0.8m/1m
Melicytus alpinus	Porcupine bush	40 PB1 (0.25m)	1m/0.5m	1m/0.5m	1m/0.5m
Olearia adenocarpa	÷	15 PB1 (0.25m)	0.8m/1m	0.8m/1m	0.8m/1m
Helichrysum lanceolatum	Niniao	10 PB1 (0.25m)	1.5/1m	1.5/1m	1.5/1m
Leptinella filiformis		20 PB1 (0.25m)	0.01/1m	0.01/1m	0.01/1m
Pimelea oreophila		15 PB1 (0.25m)	0.15/1m	0.15/1m	0.15/1m
Muehlenbeckia axillaris	Pohuehue	80 PB1 (0.25m)	0.15/1m	0.15/1m	0.15/1m
Parsonsia capsularis	Kaiwhiria	20 PB1 (0.25m)	0.2/2m	0.2/2m	0.2/2m
Clematis marata	-	10 PB1 (0.25m)	0.8/2m	0.8/2m	0.8/2m
Raoulia hookeri	Scabweed	30 PB1 (0.25m)	0.01/0.3m	0.01/0.3m	0.01/0.3m
Raoulia australis	Scabweed	40 PB1 (0.25m)	0.01/1m	0.01/1m	0.01/1m
Carmichaelia kirkii	climbing broom, Kirk's broom	10 PB1 (0.25m)	1.5/2m	1.5/2m	1.5/2m
Pittosporum anomalum		15 PB1 (0.25m)	1.2/1m	1.2/1m	1.2/1m
Acaena buchananii	Piripiri	20 PB1 (0.25m)	0.01/1m	0.01/1m	0.01/1m
Acaena anserinifolia	Hutiwai	20 PB1 (0.25m)	0.15/1m	0.15/1m	0.15/1m
Scandia geniculata		10 PB1 (0.25m)	2/1m	2/1m	2/1m
Heliohebe lavaudiana	Banks Peninsula sun hebe	50 PB1 (0.25m)	0.25/0.25m	0.25/0.25m	0.25/0.25m
		735			

T7 - TH Courtyard deck

Species	Common name	Quantity	Planted Pot size	3 year height/width	6 year height/width	Mature height/width
Sophora microphylla	Kowhai		2 25L (2m)	2/1m	3/1.5m	7/4m
Muehlenbeckia axillaris	Creeping muehlenbeckia		20 PB1 (0.25m)	0.2/0.2m	0.2/0.2m	0.2/0.2m
			22			



L201.1 South Elevation - Proposed Buildings



L201.2 South Elevation - Proposed Buildings & Landscape

J0086.17 - YouthHub Stage/Job # Legend | South Elevation | Salisbury St Youth Hub Consent Issue **L**201 Issue 7 Revision No. Landscape plans Drawing Date 10/13/2020 **The Youth Hub Trust** WOOD Ν 1:200 Te Hurihanga ō Rangatahi A2 Page format Steffan Kraberger Drawn by

Not for construction purposes - consent issue



L202.1 East Elevation - Buildings only



L202.2 East Elevation - Landscape and Buildings



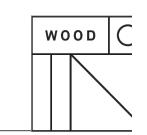
Youth Hub Landscape plans

The Youth Hub Trust Te Hurihanga ō Rangatahi Stage/Job # J0086.17 - YouthHub
Issue Consent Issue
Revision No. 7

Drawing Date 10/13/2020
Scale 1:200
Page format A2
Drawn by Steffan Kraberger

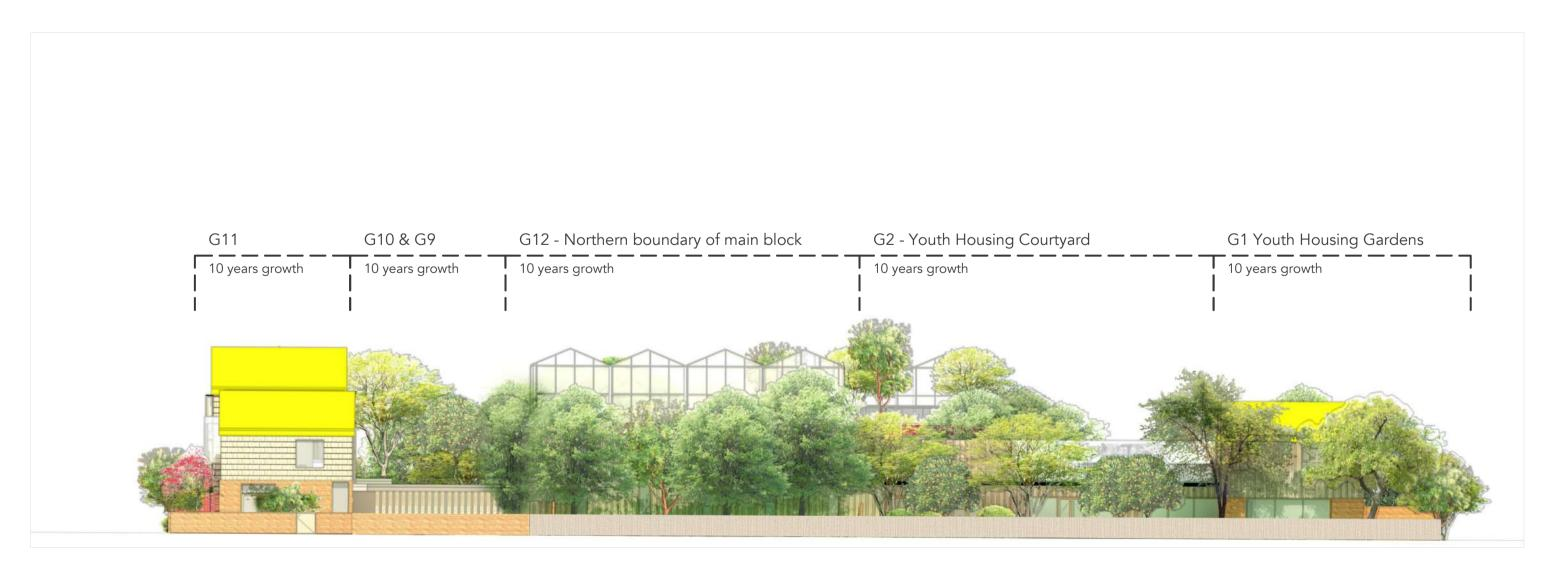
Not for construction purposes - consent issue

Legend

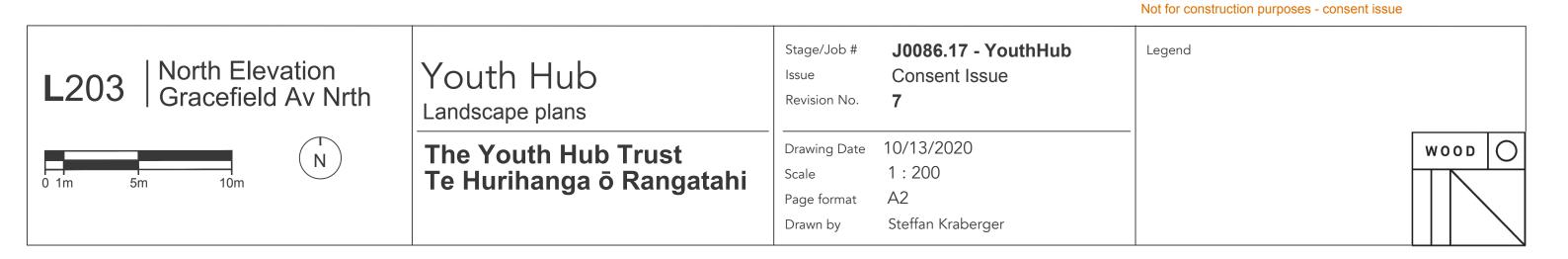


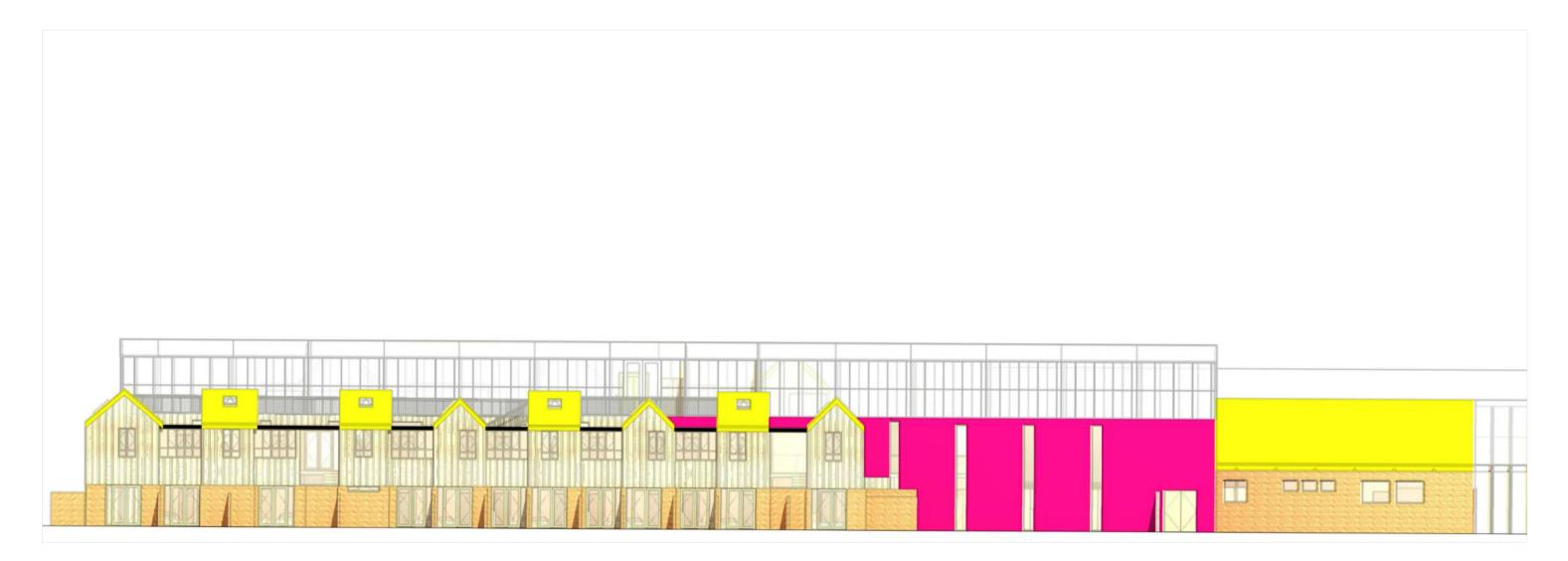


L203.1 North Elevation - Buildings only



L203.2 North Elevation - Landscape and Buildings

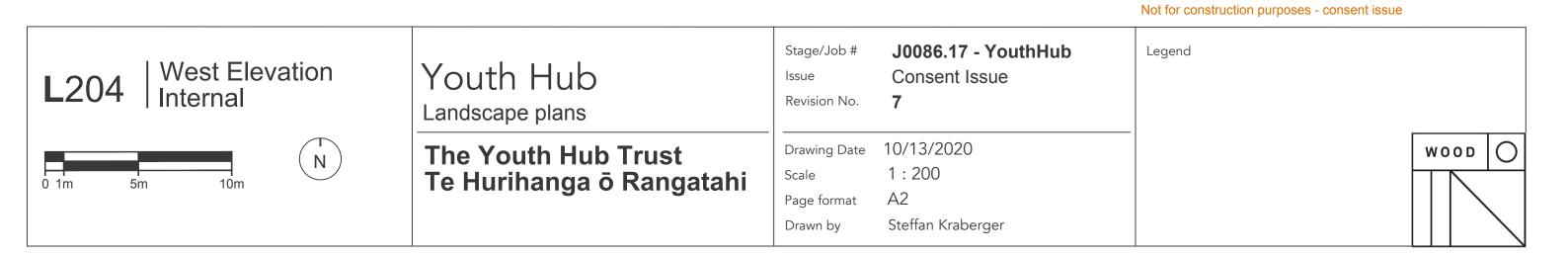


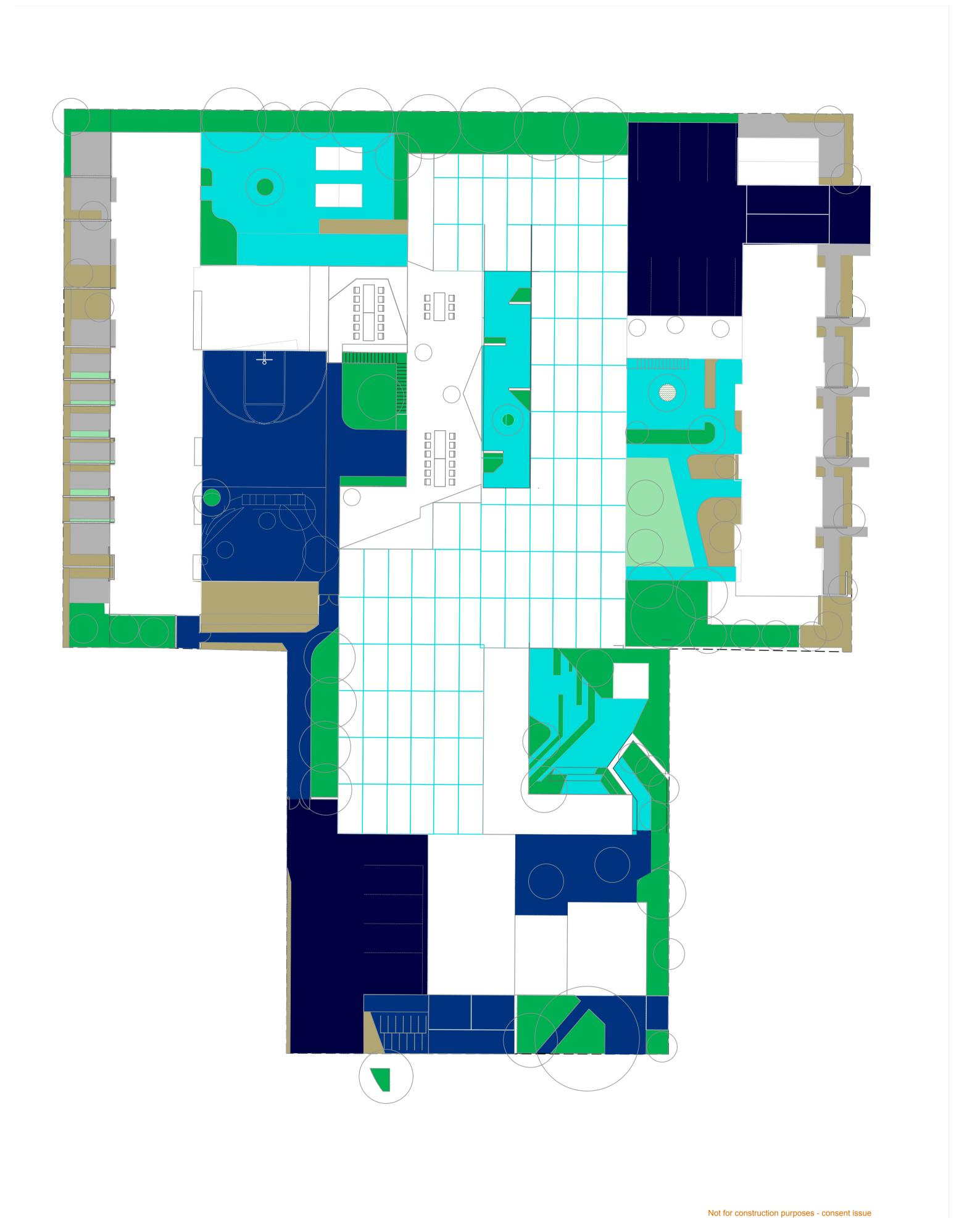


L204.1 West Elevation - Buildings only



L204.2 West Elevation - Landscape and Buildings









Not for construction purposes - consent issue Stage/Job # **J0086.17 - YouthHub** Legend L105 | Landscape uses plan | Youth Hub | Landscape plans Consent Issue Issue Communal spaces (Hardscape) - 301m2 Native garden, trees & habitats - 231m2 Revision No. Landscape plans 10/13/2020 **The Youth Hub Trust** Drawing Date WOOD N 1:200 Te Hurihanga ō Rangatahi Scale A2 Page format Steffan Kraberger Drawn by

